

This workshop uses polling!

Navigate to this session (ISPOR app):

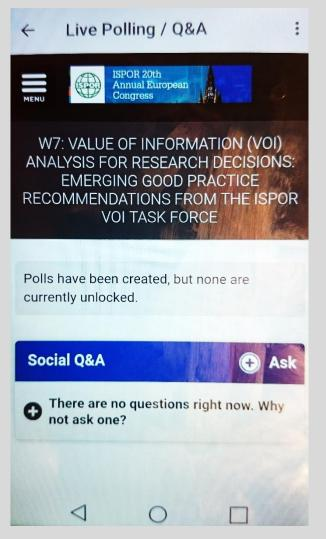
- ➤ Open the "ISPOR 2017" app
- Go to "Conferences"
- > Select the Glasgow conference
- >Go to "More"
- > Select "Live Polling / Q&A"
- ➤ Scroll down and select

"W7: VOI ANALYSIS..."

Or use a laptop:

https://myispor.cnf.io/sessions/xfep

WiFi: ISPORGlasgow Password: IQVIA2017









Elisabeth Fenwick, PhD
Senior Principal,
Health Economics,
ICON plc
Abingdon, UK

Recent examples from the literature: An unsystematic review of pubmed



"an expected value of perfect information of \$4,195 per patient at societal willingness to pay of \$50,000/QALY. The estimated value of partial perfect information regarding the HR was \$3,702 per patient," perfect information to reduce Havrilesky, Chino, Myers. Gynecol Oncol. 2013

"The value of perfect information at its

"The value of perfect information at its

"EVPI per patient would be €204 at a €20,000 threshold value of society's willingness to pay for one quality-adjusted life-year. Given a future population of 30,400 individuals, total EVPI would be €6.19 million."

uncertainty was <euro>291.6M at its Ramos, van Asselt, Kuiper, Severens, Maas, Dompeling, Knottnerus, lowest." van Schayck, Eur J Health Econ. 2013

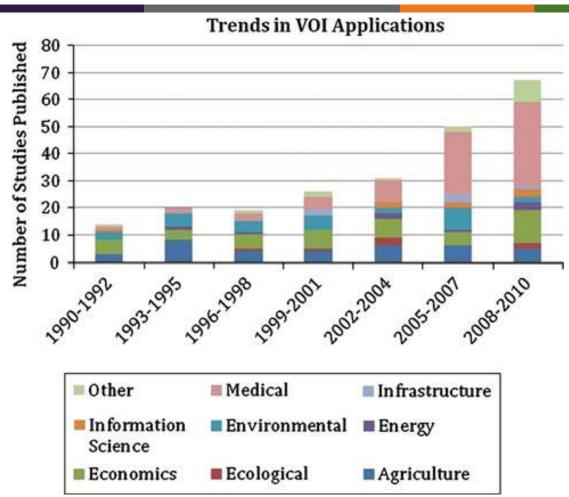
The expected value of perfect information is £43.1 million.

Wilson, Emery, Kinmouth, Prevost, Morris, Humphrys, Hall, Burrows, Bradshaw, Walls, Norris, Johnson, Walter. Value Health. 2013

The expected value of perfect information (EVPI) associated with decision is substantial (6.9 million pounds for the 20/40 mode for the 20/80 model), with a sizeable EV this decision is substantial (6.9 million pounds for the 20/40 model and 14.5 million pounds for the 20/80 model), with a sizeable EVPI associated with the effect of PDT on quality of life. Bojke, Claxton, Sculpher, Palmer. Med Decis Making, 2008



Trends in application of VOI



Reproduced from:

Keisler JM, Collier ZA, Chu E, Sinatra N, Linkov I. Value of information analysis: the state of application.

Environ Syst Decis. Published online: 18 April 2013

(doi:10.1007/s10669-013-9439-4)

What is VOI?

- Difference in the payoffs associated with a decision made with and without additional information
- Decisions made on the basis of current level of information are uncertain
 - Non-zero probability decision is wrong
 - Costs associated with wrong decision
- Compare improved payoffs to additional cost of additional information
- EVPI expected cost of uncertainty
- EVSI expected reduction in uncertainty



ISPOR VOI Task Force Members (1)

- Claire Rothery, PhD, Co-Chair, Senior Research Fellow, University of York,
 York, England, UK
- Elisabeth Fenwick, PhD, Co-Chair, Senior Principal, Health Economics,
 ICON plc, Abingdon, UK
- Anirban Basu, PhD, Professor, Department of Pharmacy, University of Washington, Seattle, Washington, DC, USA
- Salah Ghabri, MD, PhD, Health Economist, Department of Economic and Public Health Evaluation, Haute Autorité de Santé, Paris, France
- Saskia Knies, PhD, Senior advisor pharmacoeconomics at National Health
 Care Institute (Zorginstituut Nederland), Diemen, the Netherlands



ISPOR VOI Task Force Members (2)

- Erik Koffijberg, PhD, Associate Professor of Health Economics, University of Twente, Enschede, The Netherlands
- James F. Murray, PhD, Research Fellow, Global Health Outcomes and Real
 World Evidence, Center of Expertise, Eli Lilly and Company, Indianapolis, USA
- Gillian D. Sanders Schmidler, PhD, Associate Professor of Medicine and of Biostatistics and Bioinformatics, Duke Clinical Research Institute, Duke University, Durham, NC, USA
- Lotte M.G. Steuten, PhD, Associate Member / Professor, Fred Hutch HICOR
 / University of Washington School of Pharmacy, Seattle, WA, USA
- Mark Strong, PhD, Section Director, Public Health, University of Sheffield,
 Sheffield, England, UK



Objectives of Task Force

Develop good practice guidance for VOI analysis methods to:

- Characterize uncertainty and perform VOI
- Aid in presentation and interpretation of VOI results
- Reduce barriers to VOI implementation
- Improve patient and health system performance outcomes

The task force will follow directly on from the ISPOR-SMDM Modelling Good Research Practices Task Force on Model Parameter Estimation and Uncertainty (Briggs et al., 2012) and the methods used to address recommendations in the ISPOR Good Practices for Performance-Based Risk-Sharing Arrangements Task Force Report (Garrison et al., 2013).

Specific aims



- Explain the importance of quantifying uncertainty and the value of further research for research prioritization decisions
- Develop recommendations to assess when additional evidence is required to reduce uncertainty in decision making
- Identify key steps and recommendations for good practices of performing, reporting, presenting and interpreting results of VOI analysis
- Provide clarity on how results of VOI analysis can be embedded into decision making processes
- Develop recommendations for use of VOI in jurisdictions that do not use costeffectiveness information
- Identify areas where continued methodological development in VOI techniques is warranted

Paper 1



Audience:

- decision makers / health care payers considering comparative or costeffectiveness analysis to inform their decisions
- stakeholder groups making research prioritization decisions across a range of priority areas

Content:

- Decision making under uncertainty and the role of VOI analysis
- Definition of VOI concepts and terminology
- Overview of the steps to conduct a VOI analysis
- Types of healthcare decisions supported by VOI analysis
- Implications for research and policy decisions
 - with discussion of/references to examples

SPOR OF COLOR

Paper II

Audience: methodologists or analysts charged with undertaking VOI analysis to inform decision making

Content:

- Characterizing the sources of uncertainty for VOI
- Key concepts, definitions and notation of VOI
- Methods for computing EVPI, EVPPI and EVSI
- Reporting of VOI results
- Other considerations
 - minimal modelling describe how to monetize the value of further research
 - relevance of VOI in different contexts
- Resources, skills and software



Timelines for Task Force

	Revised Timeline
Reports out for 1st round review	August, 2017
Revisions based on comments received	September – November, 2017
Presentation at ISPOR Glasgow	November 6, 2017 (ongoing)
Task Force meeting at ISPOR Glasgow	November 7, 2017
Review round 2	January, 2018
Revisions based on membership review	January – March, 2018
Finalize reports	March – May, 2018



Objectives for workshop

- Introduce the ISPOR VOI Task Force and set out timelines for papers etc.
- Introduce the concept of VOI
- Describe the role of VOI in conditional reimbursement decisions
- Describe the use of VOI with different decision criteria (i.e. in absence of cost/QALY threshold)
- Discuss potential barriers for using VOI
- Present and get feedback regarding possible future research directions for VOI



Speakers



Saskia Knies, PhD
Senior Advisor
Pharmacoeconomics,
National Health Care Institute
(Zorginstituut Nederland),
Diemen, the Netherlands



Claire Rothery, PhD
Senior Researcher,
TEEHTA
Centre for Health Economics,
University of York,
York, UK



Erik Koffijberg, PhD

Associate Professor,
Health Technology & Services
Research Department,
MIRA institute for Biomedical
Technology & Technical Medicine,
University of Twente
Enschede, The Netherlands



TASK FORCE PAPER 1



Audience:

- decision makers / health care payers considering comparative or costeffectiveness analysis to inform their decisions
- stakeholder groups making research prioritization decisions across a range of priority areas

Content:

- Decision making under uncertainty and the role of VOI analysis
- Definition of VOI concepts and terminology
- Overview of the steps to conduct a VOI analysis

"lay terms"

- Types of healthcare decisions supported by VOI analysis
- Implications for research and policy decisions
 - with discussion of/references to examples

Types of healthcare decisions supported



- 1. Research prioritization decisions
- 2. Reimbursement of technology, incl. conditional reimbursement
- 3. Early technology/drug development decisions

Other types of decisions, e.g.:

- Value of subgroup information
- Outcomes based contracting
- -Portfolio balance-risk
- -Prioritizing update of systematic reviews

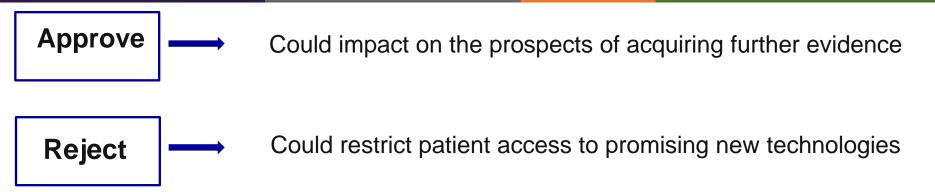


VOI for conditional reimbursement decisions

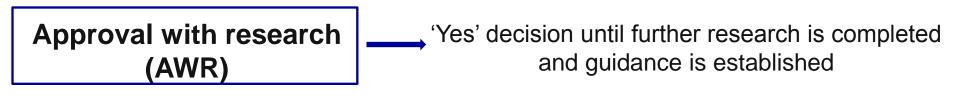
- EMA's Adaptive pathways: early market authorisation new drugs
- Problem HTA organisations: premature evidence base
- VOI analysis of help beyond yes/no reimbursement decisions
- Decision additional evidence worthwhile:
 - Uncertainty about expected benefits
 - Does the uncertainty matter & how much?
 - Type of evidence most valuable
 - Value of additional research vs costs of research
- Value of delaying adoption vs value of providing early access

Coverage decisions with evidence development





Coverage with evidence development: overcomes the problems associated with making coverage decisions under uncertainty



(OIR)
 'No' decision until further evidence establishes value
 Only approved for use within the context of suitable research study

Framework for characterising uncertainty



Value of technology

- Expected cost-effectiveness
- Assessment of health opportunity costs

Irrecoverable costs

- Sunk investment costs (e.g. capital costs)
- Learning curve profile

Evidential uncertainty

- Assessment of uncertainty in evidence base
- Is additional research needed?

Decision uncertainty

- Health consequences of uncertainty
- What type of research is needed?

Future changes

- Anticipated future changes
- Price, additional evidence, new technology

Value of early access

- Early access vs. costs of reversing decisions
- Value of research forgone by early access

Combined
assessment
establishes the
most
appropriate
policy choice:

- Approve,
 - Reject,
 - OIR,
 - AWR

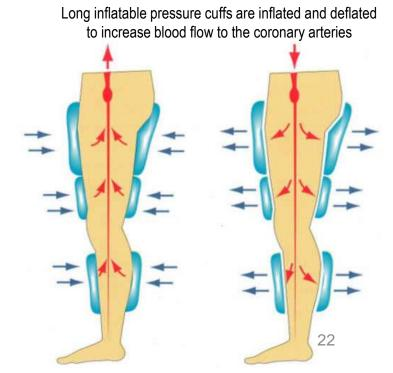
Case study: EECP for chronic stable angina

- Enhanced external counterpulsation (EECP) is a non-invasive procedure used to treat chronic stable angina
- Primary outcome is the symptomatic relief of angina symptoms
- EECP has large initial upfront costs of treatment (£4,347 per patient), which

are irrecoverable once treated

 EECP as adjunct to standard therapy vs. standard therapy alone

- One RCT showed evidence of improved HRQoL at 12 months
- Uncertain whether HRQoL benefits are sustained beyond 12 months



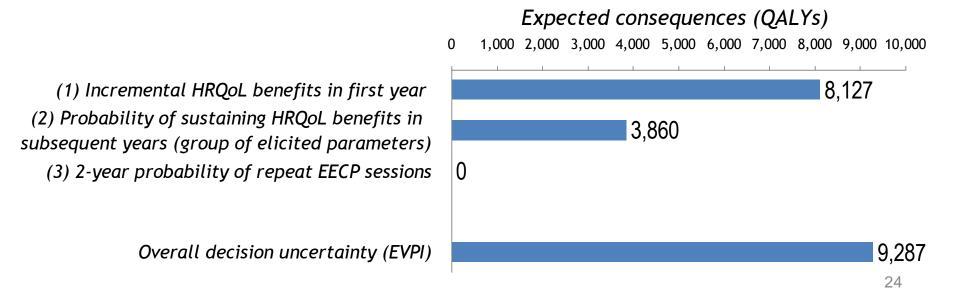
Does more research seem worthwhile?

- i. How uncertain is a decision to approve or reject the technology?
- ii. Do the likely consequences of uncertainty justify further research?
 - NHB that could be gained if it could be resolved immediately
 - Upper bound on potential benefits of more research
 - 'No' decision can lead directly to guidance

	Cost-effectiveness threshold at £20,000 per QALY			
	Incremental	Probability	Expected	
Treatment	NHB	cost-effective	consequences,	
	QALY (£m)		QALY (£m)	
EECP	1,405 (28.1)	0.428	9,287	
			(185.7)	
Standard care	-	0.572	(100.7)	

Is research possible with approval?

- i. Type of evidence needed?
- ii. Can the research be conducted while technology is approved?
 - Importance of parameters (values that change the decision)
 - Uncertainty in possible values (how likely to change)
 - NHB that are to be gained (expected consequences)
 - Determines whether AWR or OIR are possibilities



Comparing decision options for EECP



EECP Expressed i	Approve n QALYs	OIR	AWR	Reject	Value of AWR	Uncertainty resolved at launch	Value of evidence at launch
Research reports in 3 years	1,391,001	1,397,192	1,393,578	1,389,596	-3,614	1,400,288	3,096

- AWR not valuable due to significant irrecoverable costs associated with EECP
- Values depend on time taken for research to report

Are the benefits of research greater than the costs?

- i. Will the research be conducted?
- ii. When will the results become available?
- iii. How much uncertainty will be resolved?
- iv. Costs of research
- v. Impact of other sources of uncertainty





- Value of information analysis allows us to assess the value of research and policies most suitable to result in removing the health consequences of uncertainty
- Policy analysis based on value of information analysis can be used to consider the trade-off between the expected benefits to current patients from early access and the benefits to future patients from more research



Applications of VOI in different contexts



- VOI is relevant to a wide range of different types of health care systems and decision-making contexts
- VOI theory can be expressed in terms of a generic utility function that does not impose a specific metric of value on the decision-maker
- VOI can be applied using different objective functions that align with different perspectives
 - Net health or monetary benefit (Payer/Societal perspective/different decision maker constraints)
 - Clinical perspective (PCORI, SWOG)
 - Revenue (manufacturer's perspective)

Analytical Methods Emerging Good Practices



Expected value of perfect information (EVPI):

$$\text{EVPI}(\theta) = E_{\theta} \left\{ \max_{d \in D} U(d, \theta) \right\} - \max_{d \in D} E_{\theta} \left\{ U(d, \theta) \right\}$$

Expected value of perfect parameter information (EVPPI):

$$\text{EVPPI}(\theta_i) = E_{\theta_i} \left[\max_{d \in D} E_{\theta_c \mid \theta_i} \{ U(d, \theta_i, \theta_c) \} \right] - \max_{d \in D} E_{\theta} \{ U(d, \theta) \}$$

Expected value of sample information (EVSI):

$$EVSI = E_X \left[\max_{d \in D} E_{\theta|X} \{ U(d, \theta) \} \right] - \max_{d \in D} E_{\theta} \{ U(d, \theta) \}$$

Analytical Mathada Emaraina ad Drastices Algorithm 2



Als

Sin

Double loop Monte Carlo scheme for computing EVPPI

- Sample a value from the distribution of the target parameter(s) of interest.
- 2. Sample a valu rameters, conc target and cor be drawn from

Evaluate the u

in steps 1 and

the e inner

4. Hold

- Calcu in ste
- 6. Repe (step the o
- Calcu each
- 8. Choo expec
- 9. Calcu outpu

Calculate the the expected parameter(s)

Algorithm 3

Single loop Monte Carlo scheme for computing EVPPI

- Sample a value from the distribution of the target parameter(s) of interest.
- Evaluate the utility function for each decision option using the value generated in step 1 for the target parameter(s) and the mean values of the remaining uncertain parameters

Step-by-step guide for the estimation of VOI



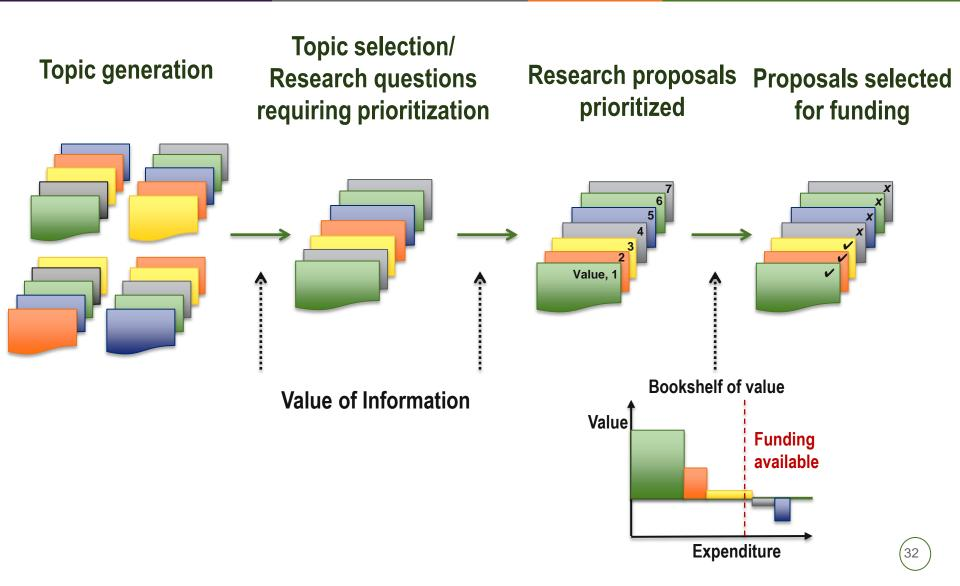
Good practice recommendations (Report 2 of ISPOR Task Force)

- 3. Calculate the regression fitted values for each decision option.
- Follow steps 4-8 of the algorithm for computing overall EVPI (algorithm 1).
- 11. Calculate the EVPPI as the difference between the expected utility when uncertainty is resolved with perfect information (step 10) and the expected utility under current knowledge (step 8).



Research prioritization





Clinical perspective



- Use standard methods of systematic review and meta-analysis (or prior clinical study if only one study is available)
- Report uncertainty in the endpoint of interest
 - Range of plausible values that the outcome can take (e.g. 95% CI)
- Identify the consequences that can result from this uncertainty and the likelihood of these consequences occurring
 - VOI aggregates the probability-weighted consequences to yield a net health impact of uncertainty for each alternative intervention
- Specify a minimum clinical difference in outcomes required
 - To account for other aspects of outcome not captured in endpoint
 - Clinical practice unlikely to change without it

Effect of corticosteroids (CS) on mortality following significant head injury

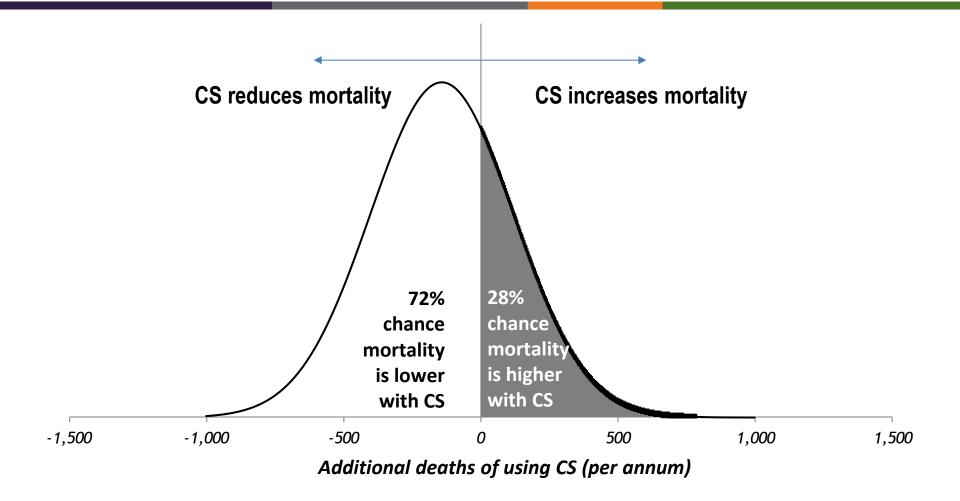


Meta-analysis of existing evidence

Study	Steroids deaths/total	Control deaths/total	OR	95%CI	
Alexander 1972	16/55	22/55	0.62	(0.28 - 1.36)	
Ransohoff 1972	9/17	13/18	0.43	(0.11 - 1.76)	-
Faupel 1976	16/67	16/28	0.24	(0.09 - 0.60)	←——
Cooper 1979	26/49	13/27	1.22	(0.48 - 3.12)	
Hernesniemi 1979	35/81	36/83	0.99	(0.54 - 1.84)	-
Pitts 1980	114/201	38/74	1.24	(0.73 - 2.12)	
Saul 1981	8/50	9/50	0.87	(0.31 - 2.47)	
Braakman 1983	44/81	47/80	0.83	(0.45 - 1.56)	
Giannotta 1984	34/72	7/16	1.15	(0.39 - 3.42)	
Dearden 1986	33/68	21/62	1.84	(0.91 - 3.74)	-
Chacon 1987	1.5/6	0.5/6	3.67	(0.12-113.74)	
Zagara 1987	4/12	4/12	1.00	(0.18 - 5.46)	
Stubbs 1989	13/104	5/54	1.40	(0.47 - 4.16)	
Gaab 1994	19/133	21/136	0.91	(0.47 - 1.79)	
Grumme 1995	38/175	49/195	0.83	(0.51 - 1.34)	
Zarate 1995	0/30	0/30		,	
0		!->	4.07	(0.00. 4.00)	
Summary OR (fixe	ed effect analy	/SIS)	1.07	(0.89 - 1.28)	*
Summary OR (ran	dom effects a	analysis)	0.93	(0.71 - 1.18)	•

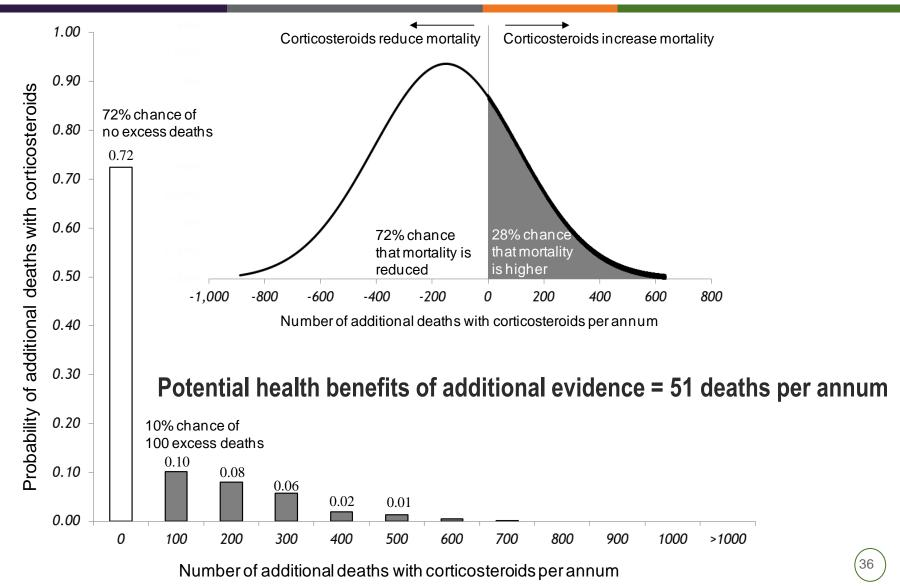
Baseline event rate (control arms of the trials) = 0.378 (95% CI, 0.248 - 0.469) Incidence in the UK = 8,800 per annum

Uncertainty in the health effects of CS following significant head injury



Potential benefits of additional research





Assessing whether proposed research is worthwhile

SPOR COLOR OF THE SPOR COLOR O

- Was CRASH potentially worthwhile?
 - CRASH cost £2.2m and expected to avoid 1,371 deaths
 - CRASH offered £1,605 per death averted
- Should CRASH have been prioritised and commissioned?
 - Not based on hindsight
 - Comparison (based on similar analysis) with those proposals competing for limited research resources
- Other aspects of outcome?
 - Combining effects on mortality and disability
 - Expected benefits of 8,946 QALYs
 - £246 per QALY gained
- ➤ Are sufficient resource being devoted to research?
 - If unable to fund proposed research that is potentially worthwhile (compared to other use of the resources) then could improve health by allocating more resources to research

37

Recommendations for minimal modelling approach



- Minimal modelling approaches may be used as a substitute for full modelling in certain circumstances:
- Good practice recommendation
- Where VOI is applied without constructing a full disease
- and/or decision-analytic model, the underlying structural assumptions should be made as explicit as possible.

Consideration should be given to the likely impact that these assumptions might have on the findings.

Manufacturer perspective



- VOI in product development lifecycle
- Used to assess which developments are potentially worthwhile
- Prioritise those that are potentially worthwhile
 - Difference between value and R+D costs (NPV) or % of R+D costs (ROI)
- Explore different specifications
 - More effective, benefits larger populations, reduce health care costs
- Update assessment during development
 - Inform stop/go and disinvestment decisions

Conclusions



- VOI is relevant to a wide range of different types of health care systems and decision-making contexts
- VOI should not be regarded as restricted to situations where full decision modelling or estimates of cost-effectiveness are available
- Types of health care decisions supported by VOI include:
 - Research prioritization decisions
 - Reimbursement decisions in HTA
 - Early drug/technology development decisions
 - Other types of decisions e.g., value of subgroup information, portfolio balance-risk over many projects, prioritizing the update of systematic literature reviews



VOI in practice



- VOI has large potential
- Which has not been fully realized yet...
- Outside of the UK, it is unclear to what degree the priorities identified by CEA and VOI methods were translated into actual research funding (Myers et al.,2011)
- While VOI is increasingly part of health economic evaluations ...
 its uptake in real world decision-making remains limited
 (Steuten et al., 2013).
- Large theoretical literature surrounding these techniques but currently there is little evidence of their application in decision making (Kent, et al., 2013)
- Rarely used to inform funding decisions (Carlson et al., 2013)
- Although VOI is described as best practice for handling decision uncertainty, its application remains limited (Bindels et al.,2015)



Listed in literature

Bindels, et al. (2016)

Adronis (2015)

Steuten, et al (2013)

Carlson, et al. (2013)

Myers, et al. (2011)

Claxton, et al. (2005)

- 1. WHY PERFORM VOI?
- 2. HOW TO PERFORM VOI?
- 3. WHAT IS THE IMPACT OF VOI?





1. WHY PERFORM VOI?

- Policy makers do not think VOI is useful
- Unclear when performing VOI analysis if useful and what complexity is required
- VOI does not capture all of the uncertainties



2. HOW TO PERFORM VOI?

- Practical guidelines on how to perform VOI are lacking
- Performing VOI is time-consuming
- Performing VOI is complex and requires technical expertise
- VOI requires a WTP to be defined for the relevant outcome



3. WHAT IS THE IMPACT OF VOI

- Unclear how VOI outcomes are actually used in practice
- Policy makers find it difficult to interpret VOI outcomes unless engaged early on and helped to understand VOI methodology
- Not all optimal research designs, indicated by VOI, are feasible in practice
- Unclear who should pay for additional research



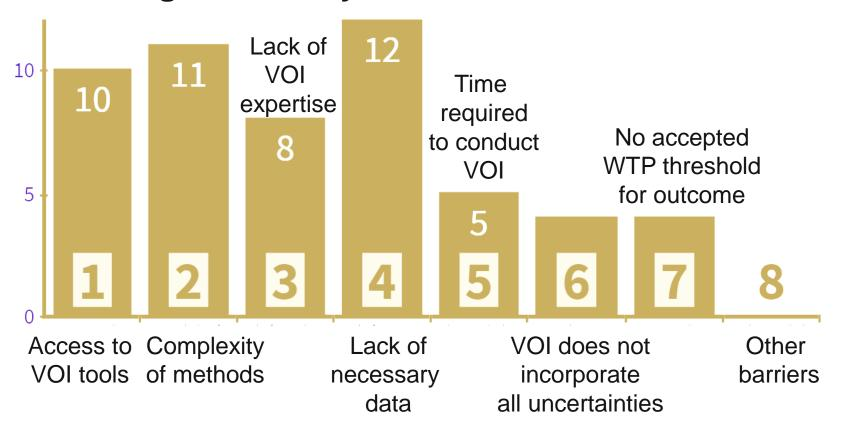
@ISPOR 22nd Int meeting (Boston) VOI-TF survey

What do you see as the main <u>Practical Barriers</u> to conducting a VOI analysis?



@ISPOR 22nd Int meeting (Boston) VOI-TF survey

What do you see as the main <u>Practical Barriers</u> to conducting a VOI analysis?

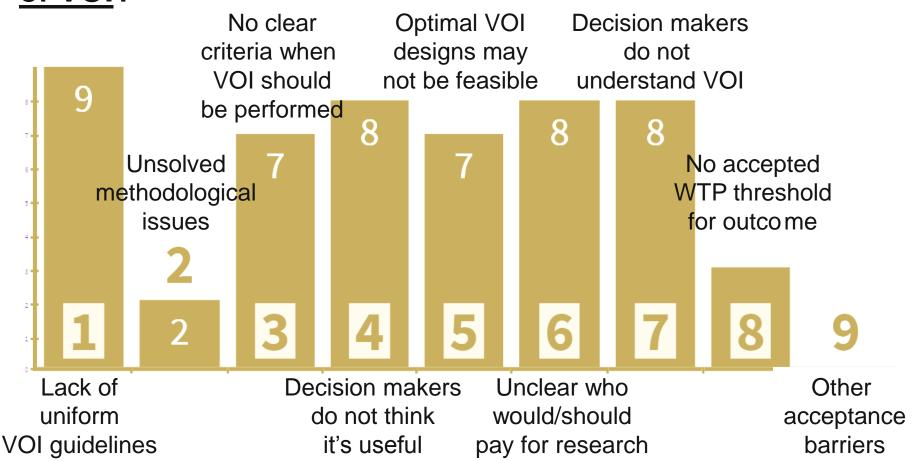




@ISPOR 22nd Int meeting (Boston) VOI-TF surveyWhat do you see as the main barriers for <u>Acceptance</u> of VOI?



@ISPOR 22nd Int meeting (Boston) VOI-TF surveyWhat do you see as the main barriers for <u>Acceptance</u> of VOI?







Report 1 - Gentle introduction to VOI

Addresses the WHY question, describes potential IMPACT by indicating how to use VOI outcomes in different types of health care decision problems



Report 2 - Technical details on performing VOI

Addresses the **HOW** question Describes practical and efficient methods and tools





Support for taking away practical barriers to conducting VOI analysis

- Detailed description of all VOI steps
- Examples of publicly available VOI tools
- Discussion on the context in which
 - a) simplified VOI calculations / minimal modelling
 - b) efficient approximation of VOI outcomes can be applied to reduce the required time for VOI analysis and its complexity (e.g. SAVI, BCEAweb)



Future research on VOI

Methodogical issues and evidence challenges







1. Developing VOI methods for complex situations

- EVSI for multidimensional design space may be computationally challenging.
 - Explore methods to reduce this computational load
- When evidence from a new study informs functions of model parameters multi-parameter evidence synthesis may be required to preserve the parameter correlation.
 - Compare different synthesis methods such as network meta-analysis (Welton et al. 2015)
- RCTs for rare diseases are hard to implement due to limited sample size.
 - Explore how evidence from multi-national studies may inform the value of evidence and optimal resource allocation across jurisdictions





2. Optimizing the value of research to reduce structural uncertainties

- VOI measures are sensitive to uncertainty related to model structure. The credibility of VOI outcomes depends on the sources of uncertainty that have been reflected in the underlying model or analysis.
 - The value of reducing structural uncertainty (the "expected value of model improvement") has been explored (Strong & Oakley, 2014), but methods in this area are, in general under developed.





3. Identifying appropriate time horizons for research decisions and future changes

- The time horizon for research decisions is unknown since it is a proxy for uncertain future changes.
 However, some assessment is required for estimating VOI outcomes.
 - Identifying the appropriate time horizon for research decisions and incorporating uncertainty in the time horizon is an area that has received little attention to date.
- Identifying expected relevant changes over this time horizon (price changes of interventions, changes in clinical practice, introduction of new technologies) all impact VOI outcomes (Claxton et al. 2012).





Future research on VOI

4. Describing the relationship between evidence from a new study and implementation

- Often it may be relevant to model the relationship between strength of evidence from a new study and implementation speed of the considered intervention.
 - Currently, evidence to inform the shape of such a function is limited (Kent et al. 2013)

This workshop uses polling!

Navigate to this session (ISPOR app):

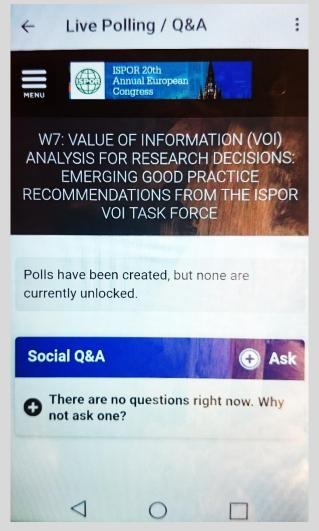
- ➤ Open the "ISPOR 2017" app
- Go to "Conferences"
- > Select the Glasgow conference
- >Go to "More"
- ➤ Select "Live Polling / Q&A"
- Scroll down and select

"W7: VOI ANALYSIS..."

Or use a laptop:

https://myispor.cnf.io/sessions/xfep

WiFi: ISPORGlasgow Password: IQVIA2017



Live Content Slide

When playing as a slideshow, this slide will display live content

Poll: What do you think is the most relevant future research direction regarding methodological challenges?

Live Content Slide

When playing as a slideshow, this slide will display live content

Poll: What other future research direction regarding methodological challenges can you think of?

Live Content Slide

When playing as a slideshow, this slide will display live content

Poll: What do you think is most valuable next step in VOI research/implementation in general?

