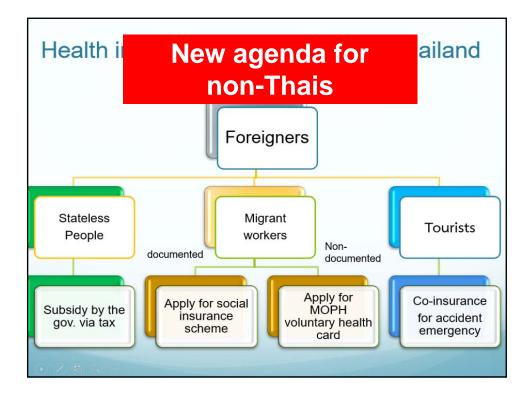
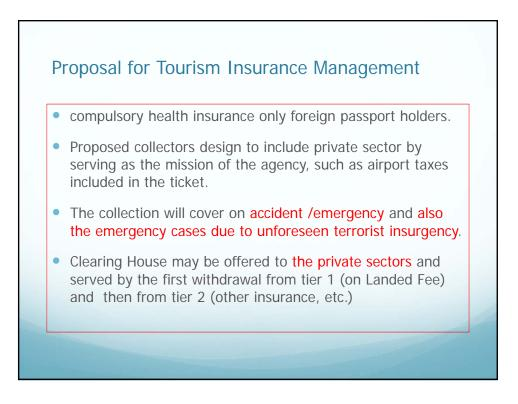
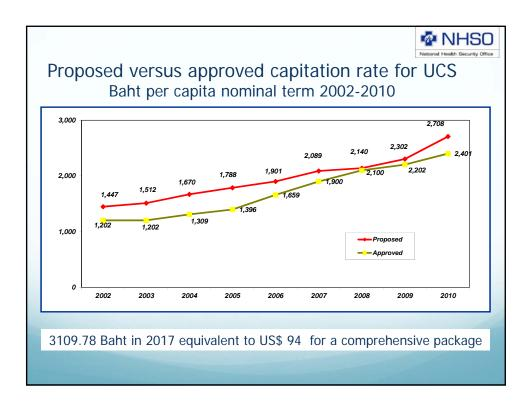
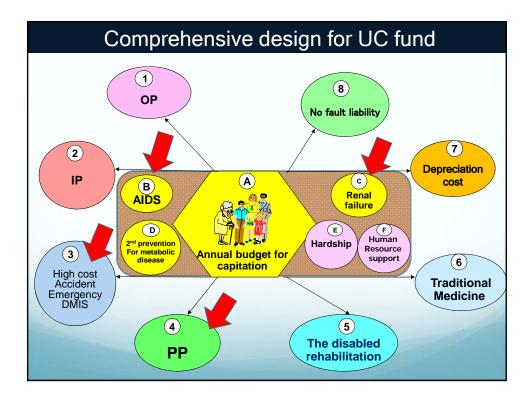


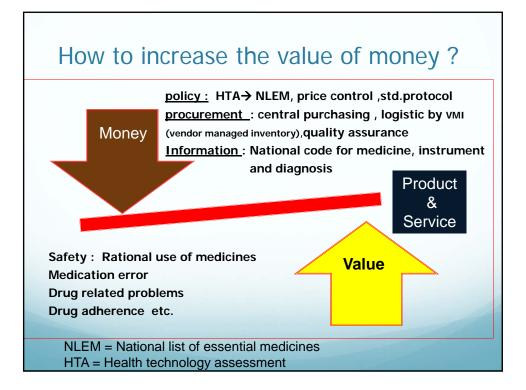
Health insurance schemes in Thailand			
Scheme	Civil Servant Medical Benefit Scheme (CSMBS)	Social Health Insurance (SHI)	Universal Coverage (UC)
Introduced in	1960s	1990s	2001
Beneficiaries	Govt. employees & dependents, retirees	Private sector employees:	Rest of population
Pop Coverage	5 million (7.66 %)	11.8 million (18.07%)	48.5 million (74.27 %)
Funding	Govt. budget	Payroll contribution Tripartite	Govt. budget
Payment to health facilities	 Fee-for-service for OP •DRG for IP 	 Capitation for OP DRG for IP on top for high cost drugs (J2) and CA protocol Fee schedule for special disease mgt. 	 Capitation for OP DRG with global budget for IP on top for high cost drugs (J2) and CA protocol Fee schedule for special disease mgt.

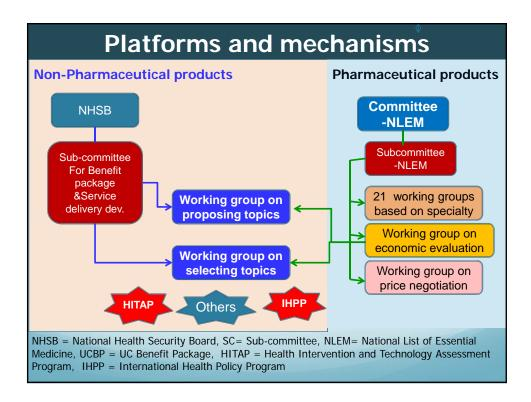


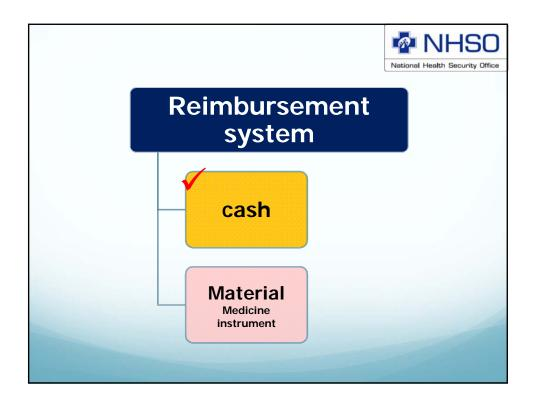


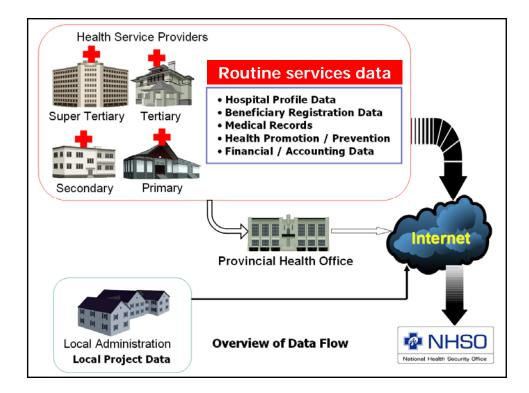


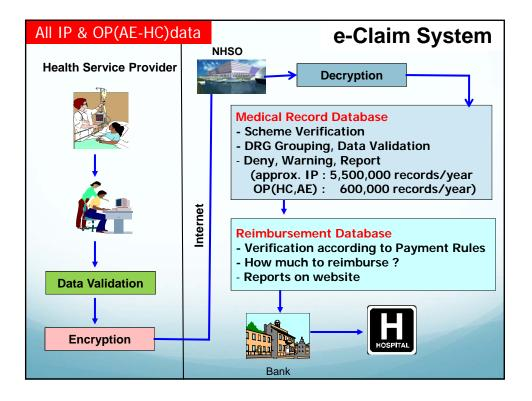




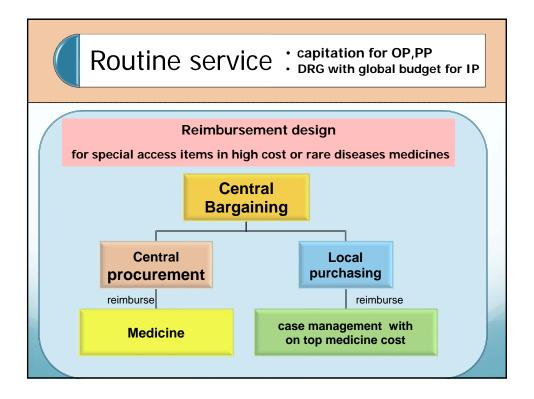


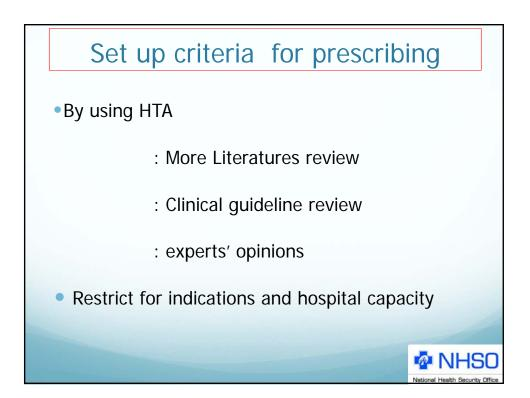












nt therapy in the treatment of early breast cancer n oncology group (ECOG) performance = 0 - 1 ion by curative breast surgery, Ultrasound of liver	
ion by curative breast surgery, Ultrasound of liver	
Already tumor excision by curative breast surgery, Ultrasound of liver and bone scan	
n at 2+ or 3+ <u>and</u> ; positive	
tion fraction at least 50% ocardiogram or MUGA	
ру	
with palitaxel ophosphamid 4 cycles and then palitaxel weekly ophosphamid 4 cycles and then palitaxel every	

NLEM's criteria for Trastuzumab prescribing			
	Criteria		
Dose & Duration	1. in combination with paclitaxel weekly Initial dose of 4 mg/kg as an intravenous infusion over 90 minutes then at 2 mg/kg as an intravenous infusion over 30 minutes weekly during chemotherapy for the first 12 weeks and then 6 mg/kg as an intravenous infusion over 30 minutes weekly during chemotherapy for every 3 weeks untill 1 year		
	2. in combination with paclitaxel ervery 3 week Initial dose at 8 mg/kg as an intravenous infusion over 90 minutes Subsequent doses at 6 mg/kg as an intravenous infusion over 30-90 minutes every three weeks. 18 cycle/years		
Monitoring Paramete	Left ventricular ejection fraction at least 50% confirm by 2-D echocardiogram or MUGA		
NHSO National Health Security Office			

