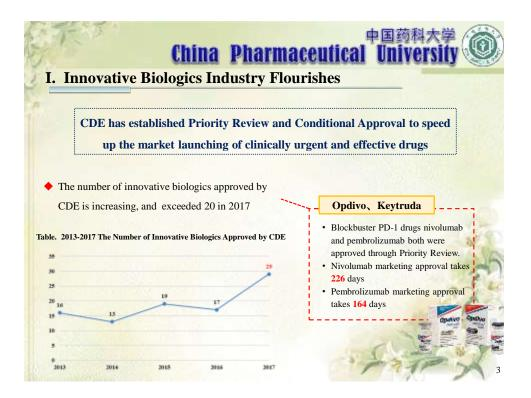
China Pharmaceutical University ⑨

Value assessment and market access of innovative biologics in China

Jinxi Ding Professor of China Pharmaceutical University 2018.9.11 Tokyo





I. Th	-		harmaceuti			
	Tal	ble. Top 15 be Se	vere disease such as cance	er		10 of 15 are Innovative Biologics
Ranking	Generic Name (Brand Name)	Manufacturer	Indications	Classification	Sales (10^9\$)	19541
1	adalimumab (Humira®)	AbbVie	Rheumatoid arthritis	Biologics	184.27	
2	rituximab (Mabthera®)	Roche, Biogen	Non-Hodgkin's lymphoma, CML, etc.	Biologics	92.38	
3	Lenalidomide (Revlimid [®])	CELG	Multiple myeloma	Chemical	81.87	
4	etanercept (Enbrel®)	Amgen, Pfizer	Rheumatoid arthritis	Biologics	78.85	
5	trastuzumab (Herceptin®)	Roche	HER2 breast cancer	Biologics	74.41	
6	apixaban (Eliquis®)	Pfizer, BMS	Deep vein thrombosis and pulmonary embolism	Chemical	73.95	20
7	infliximab (Remicade®)	Johnson, Merk	Crohn's disease	Biologics	71.52	
8	bevacizumab (Avastin®)	Roche	Metastatic rectal cancer	Biologics	70.96	
9	rivaroxaban (Xarelto®)	Bayer, Johnson	Venous thrombosis	Chemical	65.89	
10	aflibercept (Eylea®)	REGN Bayer	Macular degeneration, macular edema, etc.	Biologics	60.34	30
11	insulin glargine (Lantus®)	Sanofi	Diabetes	Chemical	57.32	500
12	Prevnar13®	Pfizer	Pneumonia vaccine	Biologics	56.01	
13	pregabalin (Lyrica®)	Pfizer	Neuropathic pain	Chemical	50.65	1 Mar
14	nivolumab (Opdivo®)	BMS	Melanoma, NSCL	Biologics	49.48	1. 1. 1
15	pegfilgrastim (Neulasta®)	Amgen	chemotherapy-induced neutropenia, etc.	Biologics	45.34	- W .

No.	Table. So Generic Name (Brand Name)	ome Important Biologic Indications	s' Lowest Bid	Price in Chin Lowest Bid Price (¥)	Annual Treatme Cost (10^4¥)
1	adalimumab (Humira®)	Rheumatoid arthritis	0.8 ml:40 mg	7620	15~20
2	etanercept (Enbrel®)	Rheumatoid arthritis	25 mg	2030	6~8
3	rastuzumab (Herceptin®)	HER2 breast cancer	20 ml:440 mg	7600	10~12
4	infliximab (Remicade®)	Crohn's disease, RA	0.1 g	5180	8~10
5	cetuximab (Erbitux®)	Colorectal cancer, metastatic rectal cancer, head and neck cancer	20ml:0.1g	3805	15~20
	"lat files	and the second		J	ļ
	China's Per Capita	Disposable Income w Caused by Illne			, and Poverty



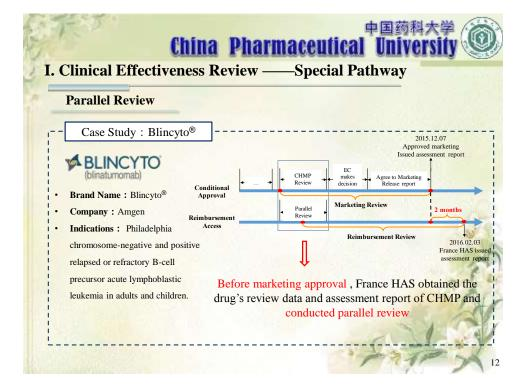






China Clinical Effectiveness F		maceutical University
Review Conclusion	Countries	Table. Overview of the use of added therapeutic value The added therapeutic value (ATV)
	Belgium	classification levels Class 1: added therapeutic value Class 2:analogous or similar therapeutic value Class 3: generics/copies (same active ingredient)
 Evaluate the added therapeutic value by comparing with comparator The added therapeutic value 	Austria	 ONo added benefit (generics) Similar therapeutic benefit Added therapeutic benefit for a subgroup Added therapeutic benefit for the majority Important added benefit for a subgroup
are usually expressed in drug levels: • Major improvement • Modest improvement	France	ASMR: I: Major improvement, II: Significant improvement, III: Modest improvement, IV: Minor improvement, V: No improvement
Minor improvementNo improvement	Germany	Added Benefit: ①Considerable additional benefit, ②Significant additional benefit, ③Small additional benefit, ④Additional benefit but not quantifiable, ⑤No evidence of additional benefit, ⑥Less benefit than comparator












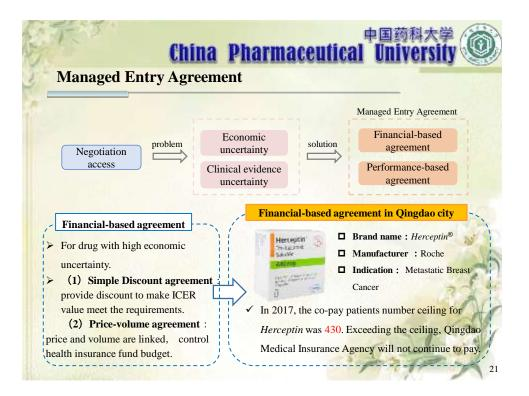
		-	nt ——Regular P	ALL WAY NICE use en determination which make analysis of particular	pirical on to find th a retrospect
_	eshold pe	Representative countries	Ranges or cap values thresholds	of C-E	1. 1. 1. 1. 1. 1. 1. 1. 1. 1. 1. 1. 1. 1. 1
		United Kingdom	£20000/QALY~£30000)/QALY	
Ex	plicit	Thailand	160,000THB/QA	LY	
110		South Korea	\$20,000/QALY	1120	
		Netherland	€10,000-80,000/QA	ALY	
		Sweden	€80,000-135,000/Q	ALY	
		Belgium	usually no more than \$92,	314/QALY	S.U. 24
Im	plicit	Australia	average around 69,900AU	JD/QALY	2
1000	100	Canada	20,000-100,000CAD/	QALY	19
1000		United States	\$50,000-\$150,000/C	ALY	1

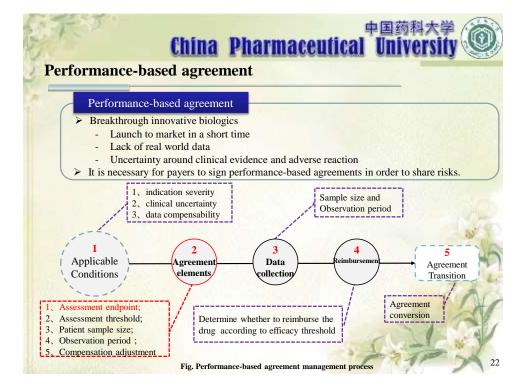












15		China Pharmaceu	中国約4大学 Itical University
Perfor	rmance-bas	sed Agreement——in Ch	and a sum
Zheii	ang Province	: Liver Transplantation reimbur	sement based on performance
Ziicji	ang i tovince.	. Liver Transplantation fermour	sement based on performance
> The	medical expenses	s of patients receiving liver transplantat	tion be reimbursed by Medical
Insur	ance Agency acc	cording to the clinical performance.	
Insur	ance Agency acc	cording to the clinical performance.	
			charge
	nical performa	ance indicator: life span after dis	
	nical performa		
	nical performa	ance indicator: life span after dis	
	nical performa	ance indicator: life span after dis ients under the age of 18 years (inc	Proportion of Medicine
	nical performa	ance indicator: life span after dis ients under the age of 18 years (inc Performance Indicators	Proportion of Medicine Insurance Reimbursement
	nical performa	ance indicator: life span after dis ients under the age of 18 years (inc Performance Indicators patients discharged from hospital patients survived for over 1 year after	Eluding 18 years) Proportion of Medicine Insurance Reimbursement 70%

